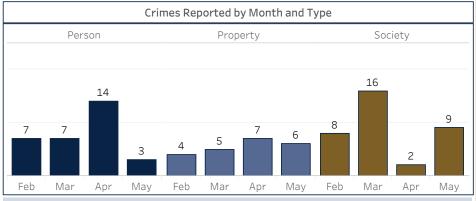


## May 2024 Police Report

#### Release Date 2024-06-11

### Offenses Reported<sup>1</sup>

Types	2021	2022	2023	2024 YTD
Person	74	110	96	35
Property	59	92	117	25
Society	52	67	134	49
Total Crimes	185	269	347	109
Crimes/1,000 Pop	13.8	17.7	19.6	



### Police Activity<sup>2</sup>

	2024 Monthly Avg³	Feb 24	Mar 24	Apr 24	May 24	May 2023
Citizen Calls for Service (CFS)	288	218	267	335	364	347
Proactive Policing	1,924	1,996	2,034	1,959	1,998	1,882

# Select Call Types

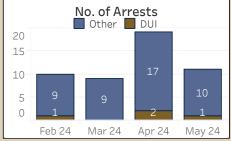
	2024 Monthly Avg³	Feb 24	Mar 24	Apr 24	May 24	May 2023
Crash Response	33	20	27	45	36	23
Crisis/Mental Health⁴	12	11	10	17	10	9
Domestic Violence	4	2	4	5	3	6
Juvenile Activity	19	19	12	27	22	18
Location Checks⁵	403	394	419	377	396	568
Property Crime Calls <sup>6</sup>	14	12	15	18	16	19
School Checks	49	43	62	42	32	90
Traffic Stops	384	440	445	367	419	395
Welfare Checks	22	22	26	28	13	24

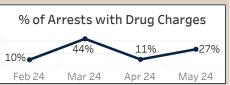
#### Case Report Types

 Person Crimes = murder, manslaughter, rape/sodomy, assault, intimidation and kidnapping offenses

 Property Crimes = robbery, burglary, larceny/theft, arson, destruction of property, counterfeiting, fraud, embezzlement, blackmail and stolen property offenses

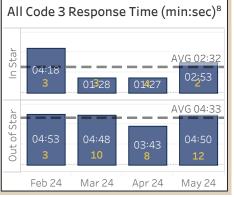
 Society Crimes = drugs/narcotics, gambling, pornography, prostitution and weapons law violations





Citations <sup>7</sup>							
	Feb 24	Mar 24	Apr 24	May 24			
Infraction	47	61	49	58			
Misdemeanor	14	20	11	19			





<sup>1</sup>Offense Reports are compiled from NIBRS RMS. <sup>2</sup>Police Activity reflects calls in the City of Star and all calls dispatched with a Star deputy. <sup>3</sup>Monthly averages are based on all prior months of the current year. <sup>4</sup>Calls are for Crisis/Mental Hold/Suicidal Subject/Attempted Suicide. <sup>5</sup>Location checks include Construction Site, Property, and Security checks. <sup>6</sup>Property Crime Calls include Theft, Vandalism, Burglary, Fraud. <sup>2</sup>Infraction and Misdemeanor Citations issued by a Star deputy as listed in the current Patrol schedule. <sup>8</sup>Code 3 Calls represent all incidents routed at Priority 3, where Priority 3 calls require an immediate emergency response.