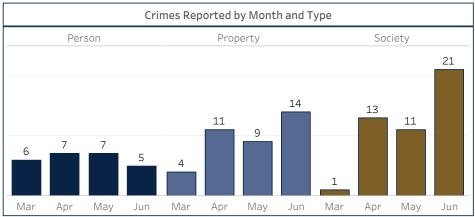


June 2023 Police Report

Release Date 2023-08-03

Offenses Reported¹

Туре	2020	2021	2022	2023 YTD
Person	62	74	110	30
Property	99	59	92	44
Society	50	52	67	60
Total Crimes	211	185	269	134
Crimes/1,000 Pop	19.0	13.8	17.7	



Police Activity²

	2023 Total	2023 Monthly Avg³	Mar	Apr	May	Jun
Citizen Calls for Service (CFS)	1,831	305	315	337	347	337
Proactive Policing	8,374	1,396	1,139	1,555	1,882	1,358

Select Call Types

	2023 Total	2023 Monthly Avg³	Mar	Apr	May	Jun
Crash Response	149	25	30	31	20	22
Crisis/Mental Health⁴	57	10	9	6	9	9
Domestic Violence	35	6	6	6	6	4
Juvenile Activity	78	13	16	14	18	14
Location Checks⁵	2,708	451	388	476	568	408
Property Crime Calls ⁶	111	19	24	21	19	18
School Checks	374	62	66	84	90	41
Traffic Stops	1,877	313	242	332	395	278
Welfare Checks	132	22	26	24	24	22

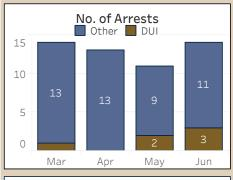
¹Offense Reports are compiled from NIBRS RMS. ²Police Activity reflects calls within the City of Star and all calls dispatched with a Star deputy. ³Monthly averages are based on all prior months of the current year. ⁴Calls are for Crisis, Mental Holds, and Suicidal Subjects. ⁵Location checks include Construction Site, Property, and Security checks. ⁶Property Crime Calls include Theft, Vandalism, Burglary, Fraud. ⁷Code 3 Calls represent all incidents that are routed at Priority 3, where Priority 3 calls require an immediate emergency response.

Case Report Types

 Person Crimes = murder, manslaughter, rape/sodomy, assault, intimidation and kidnapping offenses

•Property Crimes = robbery, burglary, larceny/theft, arson, destruction of property, counterfeiting, fraud, embezzlement, blackmail and stolen property offenses

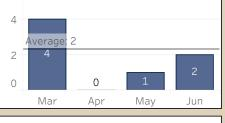
 Society Crimes = drugs/narcotics, gambling, pornography, prostitution and weapons law violations



% of Arrests with Drug Charges







All Code 3 Response Time (min:sec)⁷

